

## DATA SHEET



## **BENEFITS**

### AFFORDABLE ENTERPRISE PERFORMANCE

The R320 provides great performance with extended range at an affordable price.

## KEEP EXISTING SWITCHES AND CABLES

Designed to operate on existing PoE switches and CAT 5e cabling to minimize costly upgrades.

## **MULTIPLE MANAGEMENT OPTIONS**

Manage the R320 from the cloud, with onpremises physical/virtual appliances, or without a controller.

## **STUNNING WI-FI PERFORMANCE**

Extends coverage with patented BeamFlex<sup>™</sup> adaptive antenna technology while mitigating interference by utilizing 64 directional antenna patterns.

### **AUTOMATE OPTIMAL THROUGHPUT**

ChannelFly<sup>™</sup> dynamic channel technology uses machine learning to automatically find the least congested channels. You always get the highest throughput the band can support.


### **MORE THAN WI-FI**

Support services beyond Wi-Fi with <u>Ruckus</u> <u>IoT Suite</u>, <u>Cloudpath</u> security and onboarding software, <u>SPoT</u> Wi-Fi locationing engine, and <u>SCI</u> network analytics. Smaller locations can face big-time demands on their wireless infrastructure. Whether working out of a small office or connecting to a public hotspot, users are often still accessing the same high-bandwidth applications and content they'd consume anywhere else. And they expect strong, reliable connectivity.

How can you provide it without breaking the bank? The Ruckus R320 delivers consistent, reliable 802.11ac wave 2 wireless networking at an affordable price. It features the patented Ruckus BeamFlex adaptive antenna technology for performance optimization and interference mitigation found in our premier access points, delivering superior user experiences at extended ranges. But it provides them in an ultra-compact form factor built for small venues—with a price tag to match. The R320 is an ideal choice for low-density enterprise and hotspot environments including small and medium-size businesses, retail locations, restaurants, and multi-tenant small offices and branch offices. The R320 802.11ac wave 2 Wi-Fi AP incorporates patented technologies found only in the Ruckus Wi-Fi portfolio.


- Extended coverage with BeamFlex utilizing multi-directional antenna patterns.
- Improve throughput with ChannelFly, which dynamically finds less congested Wi-Fi channels to use.

The R320 provides an ideal combination of features and performance for smaller environments. Additionally, it supports up to 256 clients per AP. Whether you're deploying ten or ten thousand APs, the R320 is also easy to manage through Ruckus' appliance, virtual, controller-less and cloud management options.



# SMALL LIGHTWEIGHT FORM FACTOR WITH BUILT IN MOUNTING OPTIONS FOR EASY DEPLOYMENT

The R320 installs and mounts seamlessly, making it ideal for quick and effective set up for carrier and enterprise deployments.



# DATA SHEET

## **ACCESS POINT ANTENNA PATTERN**

Ruckus' BeamFlex adaptive antennas allow the R320 AP to dynamically choose among a host of antenna patterns (up to 64 possible combinations) in real-time to establish the best possible connection with every device. This leads to:

- Better Wi-Fi coverage
- Reduced RF interference

Traditional omni-directional antennas, found in generic access points, oversaturate the environment by needlessly radiating RF signals in all directions. In contrast, the Ruckus BeamFlex adaptive antenna directs the radio signals per-device on a packet-by-packet basis to optimize Wi-Fi coverage and capacity in real-time to support high device density environments. BeamFlex operates without the need for device feedback and hence can benefit even devices using legacy standards.

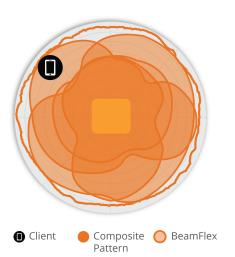
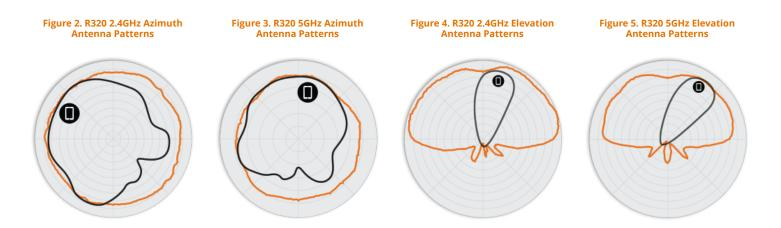


Figure 1. Example of BeamFlex pattern



Note: The outer trace represents the composite RF footprint of all possible BeamFlex antenna patterns, while the inner trace represents one BeamFlex antenna pattern within the composite outer trace.

Copyright © 2019 Ruckus Networks, an ARRIS company. All rights reserved.

# R320 Indoor 802.11ac Wave 2 2x2:2 Wi-Fi Access Point

# DATA SHEET

WI-FI	

WI-FI	
Wi-Fi Standards	IEEE 802.11a/b/g/n/ac wave 2
Supported Rates	<ul> <li>802.11ac: 6.5 to 867Mbps (MCS0 to MCS9, NSS = 1 to 2 for VHT20/40/80)</li> <li>802.11n: 6.5 Mbps to 300Mbps (MCS0 to MCS15)</li> <li>802.11a/g: 54, 48, 36, 24, 18, 12, 9, 6Mbps</li> <li>802.11b: 11, 5.5, 2 and 1 Mbps</li> </ul>
Supported Channels	<ul><li>2.4GHz: 1-13</li><li>5GHz: 36-64, 100-144, 149-165</li></ul>
МІМО	<ul> <li>2x2 SU-MIMO</li> <li>2x2 MU-MIMO</li> </ul>
Spatial Streams	<ul><li> 2 SU-MIMO</li><li> 2 MU-MIMO</li></ul>
Radio Chains and Streams	• 2x2:2
Channelization	• 20, 40, 80MHz
Security	<ul> <li>WPA-PSK, WPA-TKIP, WPA2 AES, 802.11i, Dynamic PSK</li> <li>WIPS/WIDS</li> </ul>
Other Wi-Fi Features	<ul> <li>WMM, Power Save, Tx Beamforming, LDPC, STBC, 802.11r/k/v</li> <li>Hotspot</li> <li>Hotspot 2.0</li> <li>Captive Portal</li> <li>WISPr</li> </ul>

RF	
Antenna Type	<ul> <li>BeamFlex adaptive antennas</li> <li>Adaptive antenna that provides up to 64 unique antenna patterns per band</li> </ul>
Antenna Gain (max)	• Up to 3dBi
Peak Transmit Power (aggregate across MIMO chains)	<ul> <li>2.4GHz: 23dBm</li> <li>5GHz: 23dBm</li> </ul>
Minimum Receive Sen- sitivity	• -101dBm
Frequency Bands	<ul> <li>ISM (2.4-2.484GHz)</li> <li>U-NII-1 (5.15-5.25GHz)</li> <li>U-NII-2A (5.25-5.35GHz)</li> <li>U-NII-2C (5.47-5.725GHz)</li> <li>U-NII-3 (5.725-5.85GHz)</li> </ul>

2.4GHZ RECEIVE SENSITIVITY			
HT20		HT	40
MCS0	MCS7	MCS0	MCS7
-94	-74	-91	-71

5GHZ RECEIVE SENSITIVITY					
VHT20		VHT40		VHT80	
MCS0	MCS7	MCS0	MCS7	MCS0	MCS7
-94	-75	-91	-72	-88	-69

2.4GHZ TX POWER TARGET		
Rate	Pout (dBm)	
MCS0 HT20	20	
MCS7 HT20	15	

5GHZ TX POWER TARGET		
Rate	Pout (dBm)	
MCS0 VHT20	20	
MCS7 VHT20	15	
MCS0 VHT40,VHT80	18	
MCS7 VHT40, VHT80	17	

PERFORMANCE AND CAPACITY	
Peak PHY Rates	<ul><li> 2.4GHz: 300Mbps</li><li> 5 GHz: 867Mbps</li></ul>
Client Capacity	• Up to 256 clients per AP
SSID	• Up to 16 per AP

RUCKUS RADIO MANAGEMENT		
Antenna Optimization	• BeamFlex	
Wi-Fi Channel Manage- ment	<ul><li>ChannelFly</li><li>Background Scan Based</li></ul>	
Client Density Manage- ment	<ul> <li>Adaptive Band Balancing</li> <li>Client Load Balancing</li> <li>Airtime Fairness</li> <li>Airtime-based WLAN Prioritization</li> </ul>	
SmartCast Quality of Service	<ul><li>QoS-based scheduling</li><li>Directed Multicast</li><li>L2/L3/L4 ACLs</li></ul>	
Mobility	• SmartRoam	
Diagnostic Tools	SpeedFlex	

NETWORKING		
Controller Platform Support	<ul> <li>SmartZone</li> <li>ZoneDirector</li> <li>Unleashed</li> <li>Cloud Wi-Fi</li> <li>Standalone</li> </ul>	
IP	• IPv4, IPv6	
VLAN	<ul> <li>802.1Q (1 per BSSID or dynamic per use based on RADIUS</li> <li>VLAN Pooling</li> <li>Port-based</li> </ul>	
802.1x • Authenticator & Supplicant		
Tunnel	L2TP, GRE, Soft-GRE	
Policy Management Tools	<ul> <li>Application Recognition and Control</li> <li>Access Control Lists</li> <li>Device Fingerprinting</li> <li>Rate Limiting</li> </ul>	

PHYSICAL INTERFACES	
Ethernet	• 1 x 1GbE port, RJ-45

# R320 Indoor 802.11ac Wave 2 2x2:2 Wi-Fi Access Point

# DATA SHEET

PHYSICAL CHARACTERISTICS	
Physical Size	<ul> <li>13.2(L) x 13.8(W) x 3.1(H) cm</li> <li>5.2(L) x 5.4(W) x 1.2(H) in</li> </ul>
Weight	• 308g (10.9oz)
Mounting	<ul><li>Wall, Drop ceiling, Desk</li><li>Secure bracket (sold separately)</li></ul>
Physical Security	<ul><li>Hidden latching mechanism</li><li>Kensington lock</li><li>T-bar Torx</li></ul>
Operating Temperature	• 0 °C (32 °F) to 40 °C (149 °F)
Operating Humidity	• Up to 95%, non-condensing

#### POWER

Power Supply	Maximum Power Consumption	
802.3af	• 12.18W	
DC input 12 VDC 1A	• 9.15W	

CERTIFICATIONS AND CO	TIFICATIONS AND COMPLIANCE	
Wi-Fi Alliance	<ul> <li>Wi-Fi CERTIFIED<sup>™</sup> a, b, g, n, ac</li> <li>Passpoint<sup>®</sup>, Vantage</li> </ul>	
Standards Compliance	<ul> <li>EN 60950-1 Safety</li> <li>EN 60601-1-2 Medical</li> <li>EN 61000-4-2/3/5 Immunity</li> <li>EN 50121-1 Railway EMC</li> <li>EN 50121-4 Railway Immunity</li> <li>IEC 61373 Railway Shock &amp; Vibration</li> <li>UL 2043 Plenum</li> <li>EN 62311 Human Safety/RF Exposure</li> <li>WEEE &amp; RoHS</li> <li>ISTA 2A Transportation</li> </ul>	

SOFTWARE AND SERVICES	ARE AND SERVICES	
Location Based Services	• SPoT	
Network Analytics	SmartCell Insight (SCI)	
Security and Policy	Cloudpath	

ORDERING INFORMATION	
901-R320-XX02	• Concurrent dual band 802.11ac wave 2 AP, no power adapter

See Ruckus price list for country-specific ordering information. Warranty: Sold with a limited lifetime warranty. For details see: <u>http://support.ruckuswireless.com/warranty</u>.

OPTIONAL ACCESSORIES		
902-0162-XXYY	• PoE injector (24W) (Sold in quantities of 1, 10 or 100)	
902-0195-0000	• Spare, T-bar ceiling mount kit for mounting to flush frame ceiling	
902-1169-XX00	• Power Supply (12V, 2.0A, 24W)	
902-0120-0000	Spare, Accessory Mounting Bracket	
902-0173-XXYY	• Power Adapter (12V, 1.0A, 12W) (Sold in quantities of 1 or 10)	

PLEASE NOTE: When ordering Indoor APs, you must specify the destination region by indicating -US, -WW, or -Z2 instead of XX. When ordering PoE injectors or power supplies, you must specify the destination region by indicating -US, -EU, -AU, -BR, -CN, -IN, -JP, -KR, -SA, -UK, or -UN instead of -XX.

For access points, -Z2 applies to the following countries: Algeria, Egypt, Israel, Morocco, Tunisia, and Vietnam.

Copyright © 2019 Ruckus Networks, an ARRIS company. All rights reserved. No part of this content may be reproduced in any form or by any means or used to make any derivative work (such as translation, transformation, or adaptation) without written permission from Ruckus Networks ("Ruckus"). Ruckus reserves the right to revise or change this content from time to time without obligation on the part of Ruckus to provide notification of such revision or change.

The Ruckus, Ruckus Wireless, Ruckus logo, Big Dog design, BeamFlex, ChannelFly, EdgeIron, FastIron, HyperEdge, ICX, IronPoint, OPENG, and Xclaim and trademarks are registered in the U.S. and other countries. Ruckus Networks, Dynamic PSK, MediaFlex, Simply Better Wireless, SmartCast, SmartCell, SmartMesh, SpeedFlex, Unleashed, and ZoneDirector are Ruckus trademarks worldwide. Other names and brands mentioned in these materials may be claimed as the property of others.

Ruckus provides this content without warranty of any kind, implied or expressed, including, but not limited to, the implied warranties of merchantability and fitness for a particular purpose. Ruckus may make improvements or changes in the products or services described in this content at any time. The capabilities, system requirements and/or compatibility with third-party products described herein are subject to change without notice.



350 West Java Dr., Sunnyvale, CA 94089 USA www.ruckusnetworks.com 19-01-A